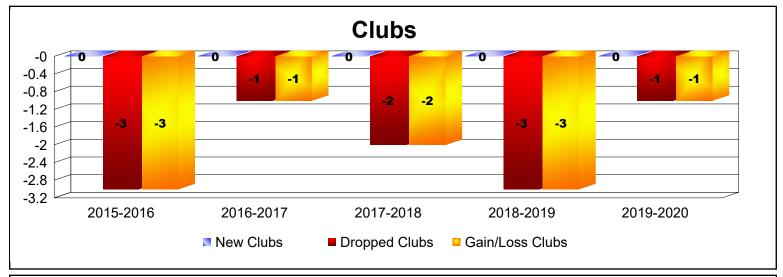
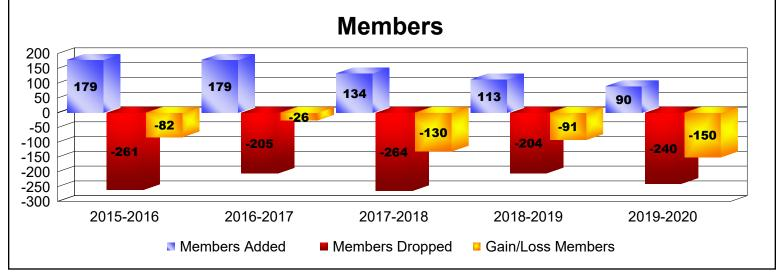
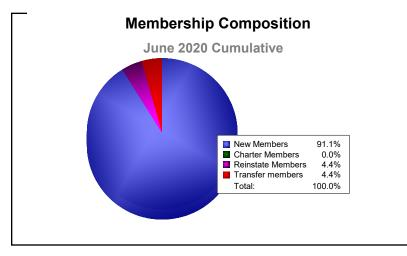
District 330 C

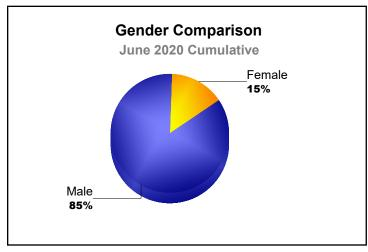
As of June 2020 Cumulative

Year	New Clubs	Dropped Clubs	Gain/ Loss Clubs	New Members	Charter Members	Reinstate Members	Transfer Members	Total Member Added	Total Members Dropped	Gain/ Loss Members
2015-2016	0	-3	-3	173	0	3	3	179	-261	-82
2016-2017	0	-1	-1	172	0	4	3	179	-205	-26
2017-2018	0	-2	-2	98	0	3	33	134	-264	-130
2018-2019	0	-3	-3	106	0	4	3	113	-204	-91
2019-2020	0	-1	-1	82	0	4	4	90	-240	-150
Average	0	-2	-2	126	0	4	9	139	-235	-96









MBR0065 Page 1 of 1 7/7/2020 3:43:57AM